

### <u>Predict</u>

From the front cover, what do you think this text is going to be about?

# Chapter 1: Flight

Vocabulary - cockpit, swerve, slanted, grimacing, tarmac, soared, canopy

Vocabulary	Inference	<u>Retrieve</u>
Which word tells you	Find and copy a	How many people
that the Amazon	group of words that	were in the place?
river isn't straight?	show the 'Pale girl'	
	doesn't enjoy flying.	What is the name of
		the place they are
		flying over?
		Who took the
		brother and sister
		to the airport?

Discuss the vocabulary before you read the chapter. Which words do you know? Are there any you are unsure of? Use a dictionary to clarify their meanings!

# Chapter 1: Flight - Answers

Vocabulary - cockpit, swerve, slanted, grimacing, tarmac, soared, canopy

Vocabulary	Inference	Retrieve
Which word tells you	Find and copy a	What is the name of
that the Amazon	group of words that	the place they are
river isn't straight?	show the 'Pale girl'	flying over? Manaus
swerve	doesn't enjoy flying.	
	She was	Who took the
	determinedly not	brother and sister
	looking out of the	to the airport?
	window.	Their parents

Discuss the vocabulary before you read the chapter. Which words do you know? Are there any you are unsure of? Use a dictionary to clarify their meanings! Vocabulary - heave, cascade, bile, singed, charred, exhale, squinted, accustomed, entwined, sodden, concussion

Vocabulary	Explain	Retrieve	
Find and copy a	Explain why	What did Fred	V d
group of words	'fountain of flames'	throw into the	A
which show that	is a metaphor.	bushes when he	уо
Fred was frightened		heard voices?	L.
on page 8.	Identify on page 6		d c
	where the author	What is the name of	
Find one word in the	has used	Max's sister?	
text which means	personification.		
burnt on page 8.		What did the water	
		taste like?	

Discuss the vocabulary before you read the chapter. Vhich words lo you know? re there any u are unsure of? Use a lictionary to larify their meanings!

#### Chapter 2: The Green Dark - Answers

Vocabulary - heave, cascade, bile, singed, charred, exhale, squinted, accustomed, entwined, sodden, concussion

VocabularyExplainFind and copy a group<br/>of words which show<br/>that Fred was<br/>frightened on page 8.Explain why 'fo<br/>flames' is a me<br/>The flames ar<br/>actually in a fo<br/>The author is<br/>for effect.

Find one word in the text which means burnt on page 8. charred

Explain	Ret
Explain why 'fountain of	Who
flames' is a metaphor.	the
The flames are not	hea
actually in a fountain.	Fos
The author is saying this	
for effect.	Who
	Max
Identify on page 6	Lilio

where the author has used personification. The fire called back in response

#### Retrieve

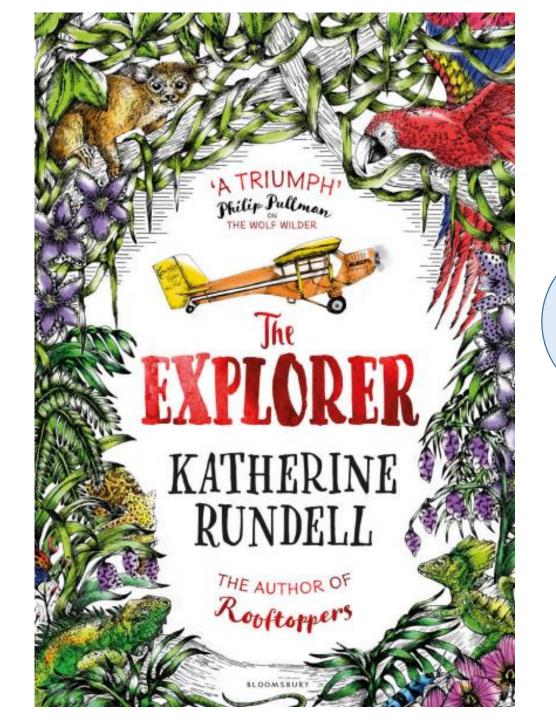
What did Fred throw into the bushes when he heard voices? Fossilised animal dung

What is the name of Max's sister? Lilia

What did the water taste like?


A dead person's feet

Discuss the vocabulary before you read the chapter. Which words do you know? Are there any you are unsure of? Use a dictionary to clarify their meanings!



I hope you have enjoyed the text so far! On the next few slides, there are a range of writing tasks for you to choose from. There is no expectation to complete them all, but I am sure many of you will choose to do so! Writing Task 1: Can I write a diary from the P.O.V of a character?


Put yourself in Fred's shoes. You've just survived a plane crash and landed in a strange and dangerous place.



Write a diary entry to explain what happened and how you are feeling.

Writing Task 2: Can I write a book review based on chapters 1 and 2 of The Explorer?

Use the book review template on the 'Year 6: Reading and Writing' website page to review what you have read so far, what you have enjoyed and what you predict will happen next!



Writing Task 3: Can I complete a fact file about Katherine Rundell?

Research the author of 'The Explorer, then use the fact file template on the Year 6: Reading and Writing' website to complete an information text about the author. You could always choose to present your fact file in your own way (not using the template)!

